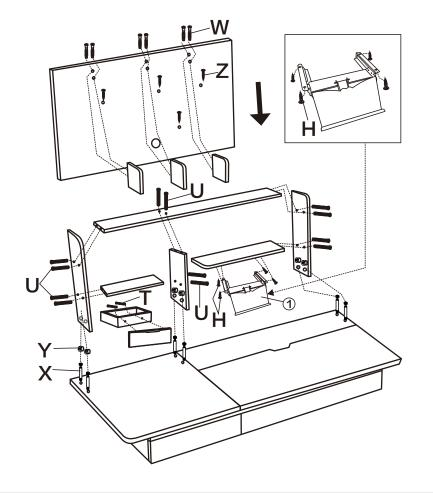
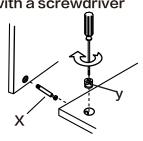
Desk installation diagram



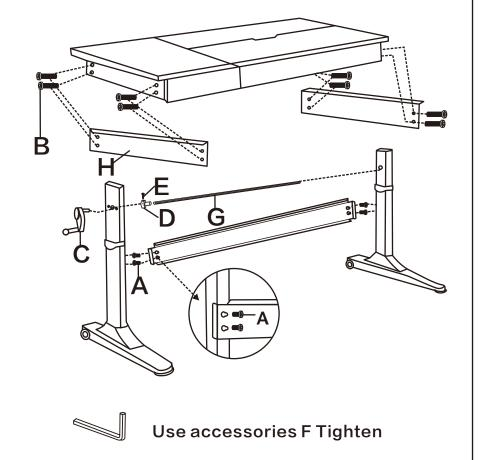




Place accessories X and Y into the hole Tighten with a screwdriver



[1] Install the desk according to the diagram



				_	
	Bookshelf	pcs		Bookshelf	pcs
Т	()	2	Z	⊕ >	6
U	(3)	12	н	€ ****	5
W	()	6	1	Ph M	1
Х	\$ -1	6			
Υ		6			

	Desk	pcs		Desk	pcs
Α	9	4	F		1
В	9)	4	G		1
С		1	Н		1
D		1	J	••	1
E	@***	1	K	§	1